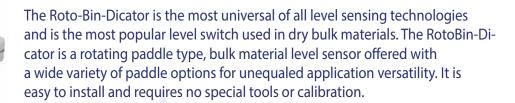


# **Bin Level Control**

### **Original Roto-Bin-Dicator®**

### **VERSATILE ENOUGH TO BECOME YOUR GLOBAL STANDARD**





- A simple, mechanical mechanism means no calibration is required for quick installation
- Long-lasting, sealed motor keeps maintenance and replacement costs low
- Extensive Paddle Options to adapt to a variety of applications
- Frame designed to enable connection flexibility
  - Imperial or Metric conduit entry options
  - Process Fitting can be made to fit any connection

### Original Roto-Bin-Dicator® Specifications

Power Requirements	24/120/240 VAC; 50/60 Hz, 24 VDC		
Power Consumption	5 watts		
Motor	1 RPM		
Fail-Safe Circuitry	Low level fail safe		
Switch Rating	General Purpose: SPDT 20A @ 125/250/480 VAC. Pilot Duty: 345 VA, 115 VAC; 690 VA, 230 VAC		
Process Temperature	-20° to 302° F (-29° to 150° C) Standard Up to 500° F (Up to 260° C) with Extension 3 and Lag		
Drive Shaft Assembly	Precision machined shaft with two shielded ball bearings		
,			
Shaft Seal	Teflon®/Viton® Lipseal rated 1/2 micron @ 30 psi (2.1 kg/cm2) @ 400° F (204° C)		
Housing and Cover	Type 4X/IP66 polyester coated aluminum casting		
Mounting Plate	8" outside diameter with 11/4" NPT pipe threaded coupling; standard polyester coated mildsteel; optional 304 stainless steel; H-19 Half Coupling; H-192 Full Coupling		
Conduit Entry	3/4" NPT or M20 x 1.5		
Rigid Shaft and Paddle	Metal parts of all designs are 316 stainless steel		
Flex Shaft	Available in neoprene, 155° F (68° C) or silicone, 400° F (204° C) coatings		
Shipping Weight	Aluminum housing 10 lbs (4.5 kg) Stainless steel housing 16 lbs (7.3 kg)		

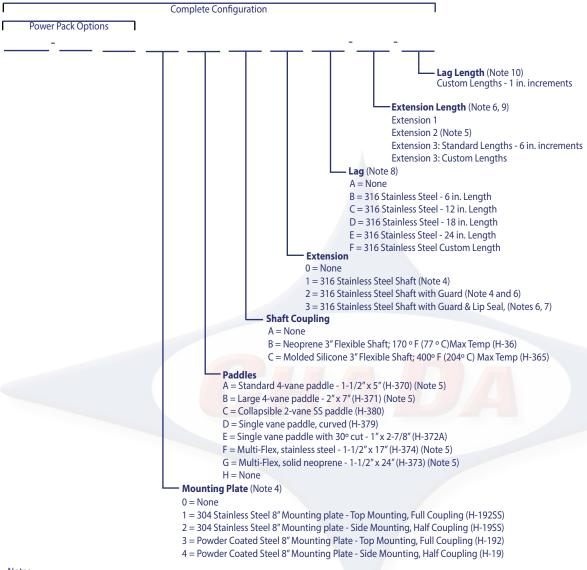


# **Roto-Bin-Dicator® Ordering Configuration - Part One**

Complete Configuration Power Pack Options **Process Fitting** X1 = Aluminum Frame Neck, NPT 1-1/4" X2 = 304 Stainless Steel Frame Neck, NPT 1-1/4" (Note 12) C2 = 316 Stainless Steel NPT 1-1/4 D2 = 316 Stainless Steel NPT 1-1/2" E2 = 316 Stainless Steel BSP Tapered R 1-1/4" F2 = 316 Stainless Steel BSP Tapered R 1-1/2" J2 = 316 Stainless Steel BSP Straight G 1-1/4" (Note 11 K2 = 316 Stainless Steel BSP Straight G 1-1/2" (Note 11) M2 = 316 Stainless Steel Tri-Clamp 1-1/2" (Note 13) N2 = 316 Stainless Steel Tri-Clamp 2" (Note 13) **Housing Finish** A = Powder Coated Aluminum B = 304 stainless steel (Notes 2, 3, 12) C = Epoxy Painted Aluminum D = Electroless Nickel Plated Aluminum (Note 2) Model (Note 1) **Ordinary Location** Note 1. For PowerPack ordering: for Standard Roto-Bin-Dicator powder coated aluminum and 1-1/4 in. NPT R-H = 120 VAC, 1SPDTorder by model number only. RA-H = 120 VAC, 2SPDT RB-H = 240 VAC, 1SPDT RC-H = 240 VAC, 2SPDT RD-H = 24 VDC, 1SPDTRE-H = 24 VDC, 2SPDT RF-H = 24 VAC, 1SPDT RG-H = 24 VAC, 2SPDT R-HM = 120 VAC, 1SPDT, Metric RA-HM = 120 VAC, 2SPDT, Metric RB-HM = 240 VAC, 1SPDT, Metric RC-HM = 240 VAC, 2SPDT, Metric RD-HM = 24 VDC, 1SPDT, Metric RE-HM = 24 VDC, 2SPDT, Metric RF-HM = 24 VAC, 1SPDT, Metric RG-HM = 24 VAC, 2SPDT, Metric **Hazardous Location** Note 14: For Hazardous Location models that Standard Roto-Bin-Dicator require extended ambient temperature -40° to RX-H = 120 VAC, 1SPDT 113°F (-40° to 45°C), add suffix 'T' to model RXA-H = 120 VAC, 2SPDT number. RXB-H = 240 VAC, 1SPDT Example: RX-HT RXC-H = 240 VAC, 2SPDT RXD-H = 24 VDC, 1SPDT RXE-H = 24 VDC, 2SPDT RXF-H = 24 VAC, 1SPDT RXG-H = 24 VAC. 2SPDTRX-HM = 120 VAC, 1SPDT, Metric with ATEX and IEC approvals RXA-H M= 120 VAC, 2SPDT, Metric with ATEX and IEC approvals RXB-HM = 240 VAC, 1SPDT, Metric with ATEX and IEC approvals RXC-HM = 240 VAC, 2SPDT, Metric with ATEX and IEC approvals RXD-HM = 24 VDC, 1SPDT, Metric with ATEX and IEC approvals RXE-HM = 24 VDC, 2SPDT, Metric with ATEX and IEC approvals RXF-HM = 24 VAC, 1SPDT, Metric with ATEX and IEC approvals RXG-HM = 24 VAC, 2SPDT, Metric with ATEX and IEC approvals



### **Roto-Bin-Dicator® Ordering Configuration - Part Two**



#### Notes:

- 2. Hazardous location approval not available with stainless steel Housing Finish or electroless nickel plated aluminum Housing Finish.
- 3. Function Test FOB not available with stainless steel Housing Finish
- 4. For Mounting Plates Process Fitting must be X1, X2, or C2. Extensions 1 and 2 must use Mounting Plate 1 or 3 (Top Mounted)
- 5. Mounting plate is required.
- 6. Shaft guard length will be 2 in. (5 cm) shorter than extension length unless otherwise noted
- 7. Process Fitting cannot be X1 or X2 and maximum length is 36 in. (91 cm) and if used with Extension, the maximum total length is 48 in. (122 cm)
- 8. Lag not available with process fitting X1 or X2, and if used with Extension, the maximum total length is 48 in. (122 CM)
- 9. Maximum extension length is 180 in. (4.6 m), minimum length is 3 in. (7.6 cm); leave blank if not used.
- 10. Maximum lag length is 24 inches, minimum length 1 in. (2.5 cm); leave blank if not used
- 11. EPDM Flat gasket is included for Process Fittings with straight threads.
- 12. X2 Process Fitting and Stainless Steel Housing Finish can only be ordered together.
- 13. M2 and N2 Process Fitting only available with C, D, E, F and G Paddles.

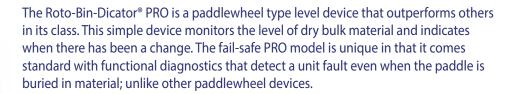


Notes:
Y .





#### **ACTIVELY PROTECTING VALUABLE INVENTORY**



The PRO provides added reliability by employing redundant methods of detection. These methods monitor shaft rotation as well as motor behavior, making it more reliable with regards to not missing a reading or creating a false positive.



- Diagnostics While the paddle is in or out of material self-checks are performed to detect unit faults which are differentiated and alerted through LED flash codes
- High/Low Level Failsafe user selectable
- Motor Pause optional setting, motor function will pause after a prolonged period of time where no change in material state is detected, saving power and extending the life of the unit
- Time Delay delay the activation and deactivation of the alarm relay
- Sensitivity Adjustments motor torque can be adjusted +/- 30% to match materials of varying bulk densities
- Test FOB check the functionality of the unit without removing the cover and while the paddle is in or out of material
- Universal Input Power provides flexibility to match power availability
- Fault Option optional setting, critical faults trigger an alarm, eliminates need to jumper relays to obtain genuine fail-safe operation
- Unique Frame Design to enable connection flexibility
  - Imperial or Metric conduit thread options
  - Process Fitting can be made to fit any connection
  - Extension and lag configurations available for added shaft length or high temperature applications

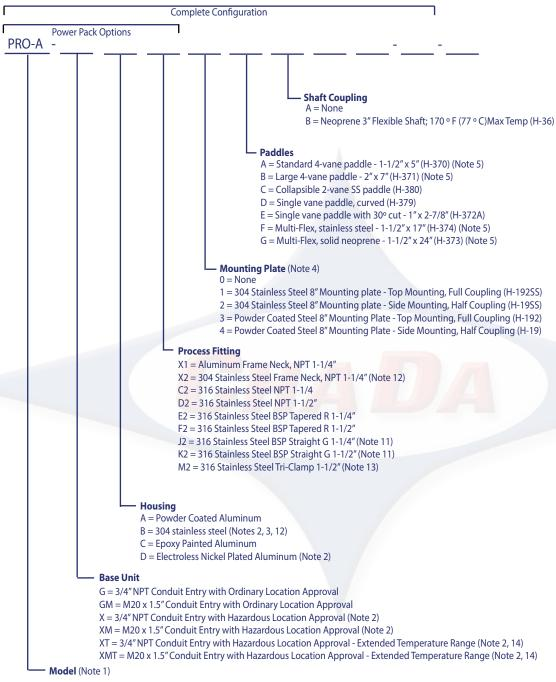
#### **DETECT & DIFFERENTIATE FAULTS**

### **Functional Diagnostics**

Supply Voltage Fault	The power supply voltage is too low.
Motor Not Connected	The motor has become disconnected from the power supply
Electronics Temperature Range	The electronic boards have gone outside the accepted temperature range.
Motor Failure	Low level fail safe
Gear Train Failure	Internal rotation mechanics are bound.
Electronics Fault	Communication error between the LED (top) and power supply (bottom) electronic boards.



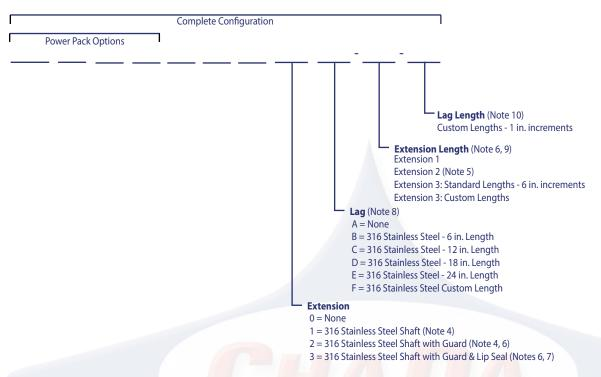
## **Roto-Bin-Dicator® Pro Ordering Configuration - Part One**



Roto-Bin-Dicator PRO



### **Roto-Bin-Dicator® Pro Ordering Configuration - Part Two**



#### Notes:

- 1. For PowerPack ordering, stop the part number after the Process Fitting selection.
- 2. Hazardous location approval not available with stainless steel Housing Finish or electroless nickel plated aluminum Housing Finish
- 3. Function Test FOB not available with stainless steel Housing Finish
- 4. For Mounting Plates Process Fitting must be X1, X2, or C2. Extensions 1 and 2 must use Mounting Plate 1 or 3 (Top Mounted)
- 5. Mounting plate is required.
- 6. Shaft guard length will be 2 in. (5 cm) shorter than extension length unless otherwise noted
- 7. Process Fitting cannot be X1 or X2 and maximum length is 36 in. (91 cm) and if used with Extension, the maximum total length is 48 in. (122 cm)
- 8. Lag not available with process fitting X1 or X2, and if used with Extension, the maximum total length is 48 in. (122 cm)
- 9. Maximum extension length is 180 in. (4.6 m), minimum length is 3 in. (7.6 cm); leave blank if not used.
- 10. Maximum lag length is 24 inches, minimum length 1 in. (2.5 cm); leave blank if not used
- 11. EPDM Flat gasket is included for Process Fittings with straight threads.
- 12. X2 Process Fitting and Stainless Steel Housing Finish can only be ordered together.
- 13. M2 and N2 Process Fitting only available with C, D, E, F and G Paddles.
- 14. Extended ambient temperature range is -40° to 140 °F (-40° to 60° C).



# **Roto-Bin-Dicator® Pro Specifications**

### **Functional**

Operating Power	Universal, 120-240 VAC, 50/60 Hz or 24-48 VDC
Power Consumption	3 watts (1.8 watts in Pause Mode)
Ambient Temperature	Ordinary Location: -40° to 158° F (-40° to 70° C) Hazardous Location: -4° to 140° F (-20° to 60° C) Hazardous Location, Extended: -40° to 140° F (-40° to 60° C)
Process Temperature	-20° to 302° F (-29° to 150° C) Standard Up to 500° F (Up to 260° C) with Extension 3 and Lag
Outputs	Main Relay: 8A DPDT @ 240 VAC or 30 VDC (resistive) Auxiliary Relay: 0.46A SPDT @ 150 VAC or 30 VDC

### Performance

Time Delay	Field Selectable; up to 25 seconds.
Fail Safe	Field Selectable; high/low level
Sensitivity	Minimum 3.4 lbs/ft³ (54 kg/m3); Field Adjustable; Paddle Dependent
Diagnostics	LED Indicators with blink codes; see IOM for code interpretation

### Physical

Enclosure Material	Aluminum, Epoxy Coated Aluminum, Stainless Steel or Electroless Nickel Plated Aluminum
Dual Conduit Entry	3/4" NPT or M20 x 1.5
Mounting Plate Material	Mild Steel or 304 Stainless Steel
Rigid Shaft and Paddle	Metal parts of all designs are 316 stainless steel
Flex Shaft	Available in neoprene, 155° F (68° C) or silicone, 400° F (204° C) coatings
Shipping Weight	Aluminum housing 10 lbs (4.5 kg) Stainless steel housing 16 lbs (7.3 kg)







The Roto-Bin-Dicator® is the most universal of all level sensing technologies and is the most popular level switch used in dry bulk materials. The Roto-Bin-Dicator® is a rotating paddle type, bulk material level sensor offered with a wide variety of paddle options for unequaled application versatility. It is easy to install and requires no special tools or calibration. The impact resistant injection molded Mini Roto has been designed for use in small bins and hoppers where mounting space is at a premium. This compact and rugged level sensor includes adjustable sensitivity allowing it to be used in materials with densities between 5 lbs/ft3 and 65 lbs/ft3.

### **How to Order Mini Roto-Bin-Dicator®**

### **Features and Benefits**

Simple Mechanical Mechanism

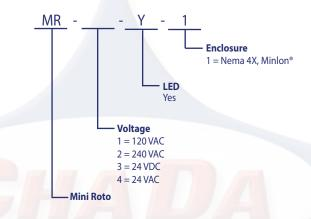
No calibration required

Wide Variety of Paddle Options

Unequaled application versatility

#### Mount in Any Orientation

- High, intermediate, or low level indication
- Bulk densities from 5 lb/ft3 to 65 lb/ft3



#### **Accessories**

LMR110006	2 Vane (3"x12") PVC Paddle
LMR110007	PVC Extension & Guard Assembly
LMR110008	304 SS Extension & Guard Assembly
LMR120003	Insertable paddle, Nylon®
LMR120006	4 Vane Paddle, Nylon®
LMR120024	4 Vane Paddle, Ryton®
LMR120025	4 Vane Paddle, Food Grade
LMR120026	Insertable Paddle, Ryton®
LMR120027	Insertable Paddle, Food Grade
LMR130025	Mounting Plate, Nylon®
LMR130026	Mounting Plate Gasket



# **Roto-Bin-Dicator® Replacement Parts**

### **Mouting Plates**

Includes H-20 Mounting Gasket

Part Number	Model	Description
LAR110130	H-19	Mild Steel (Side of Bin)
LAR110140	H-19SS	304 Stainless Steel (Side of Bin)
LAR110180	H-192	Mild Steel (Top of Bin)
LAR110190	H-192SS	304 Stainless Steel (Top of Bin)

### **Shaft Couplings**

Part Number	Model	Description
LAR110270	H-36	Neoprene 3 in. Flexible Shaft; 170° F (77° C) Max Temp
LAR120640	H-38	Stainless Steel, 3 in.
LAR110275	H-36S	Molded Silicone 3 in. Flexible Shaft; 400° F (204° C) Max Temp

#### **Paddles**

All are stainless steel except model H-373.

Part Number	Model	Description
LAR110310	H-370	4-Vane; 1 1/2"x 5" Diameter with Pins
LAR110360	H-371	4-Vane; 2" x 7" Diameter with Pins
LAR110430	H-373	Multiflex; Solid Neoprene 1 1/2" x 24" with Pins
LAR110450	H-374	Multiflex; Stainless Steel 1 1/2" x 17" with Pins
LAR111037	H-379	1-Vane; Insertable with Pins
LAR111040	H-372A	1-Vane; 1" x 2 7/8" with 45° Cut
LAR111200	H-380	2-Vane Collapsible, Stainless Steel

NOTE. Consult the manufacturing facility on applications where the housing ambient temperature is above 200° F (93° C).

### **Shaft Extensions**

Part Number	Description	
LUB040500	316 Stainless Steel, 1/8 in. pipe	

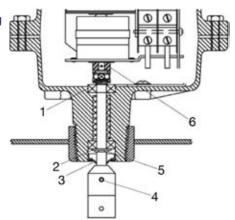
#### **Shaft Guards**

Part Number	Description	
LUB040510	316 Stainless Steel, 1-1/4" NPT	

### **Lower Housing Assembly**

\*\*NOT FOR EXPLOSION PROOF UNITS\*\*: Bindicator® does not recommend the customer replacing the H-21 Clutch Assembly. Instead, replace the lower housing assembly, which includes all of the parts listed below.

•			
Detail Number	Part Number	Description	QTY Required
1	LAR130330	H-12 Bearing	2
2	LAR131250	Spring Washer	2
3 LAR131230		H-32 Teflon® Lip Seal	1
4 LUA031190		5954 Roll Pin	1
5 LUC033190		Retaining O-Ring	1
6 LAR111012		H-21 Clutch Assembly	1





## **Roto-Bin-Dicator® Replacement Parts Continued**

### **Heavy Duty Roto-Bin-Dicator Parts**

Part Number	Model	Description	
LAR110070	A-H-9A-K-HD	Heavy Duty Roto-Bin-Dicator® Motor Replacement Kit: 120 VAC, 4 W, 1 rpm, 50/60Hz; Includes bracket and washer (see Note 1)	
LAR110100	A-H-9D-K-HD	Heavy Duty Roto-Bin-Dicator® Motor Replacement Kit: 240 VAC, 4 W, 1 rpm, 50/60 Hz; Includes bracket and washer (see Note 2)	
LAR110940	A-RX-1	Lower Frame Assembly (General Purpose): Aluminum, Gasket, Clutch/Drive Shaft, Bearings, Sea and Stub Shaft	
LAR110945		Lower Frame Assembly (General Purpose): Stainless Steel, Gasket, Clutch/Drive Shaft, Bearings, Seal, and Stub Shaft	
LAR111002	RX 1/RX 2	Housing Assembly (Explosionproof): Aluminum, Clutch/Drive Shaft, Bearings, Shaft Seal, and Stub Shaft; Cover Included	
LAR111024		Standard Motor Replacement Kit: 24 VAC, 4W, 1 rpm, 50/60 Hz	
LAR111025	H-10C	Micro Switch, SP/DT with Barrier	
LAR111026	H-10E	Double Micro Switch, SP/DT with Barrier, Nut, and Screw	
LAR120050	H-3	Switch Bracket	
LAR120070		Housing Cover (General Purpose): Stainless Steel	
LAR120470	H-23	Barrier, Terminal Block	
LAR121960	RX-2	Housing Cover (General Purpose): Aluminum	
LAR130300	H-11	Terminal Block	
LAR111193		24 VDC to 24 VAC Inverter Board	
LAR150170		Refurbished Stainless Steel RSSP1G	

NOTE 1. Replaces the Standard 120 VAC Motor Replacement Kit (Part Number LAR110030, Model A-H-9A-K).

NOTE 2. Replaces the Standard 240 VAC Motor Replacement Kit (Part Number LAR110060, Model A-H-9D-K).

### **Common Roto-Bin-Dicator Parts**

Part Number	Model	Description	
LAR120480	H-24	Motor Support Bracket; Not used with Fail-Safe or Fail-Safe-Plus Roto-Bin-Dicator® Models	
LAR121930	H-35	Stub Shaft with Pins	
LAR122142		316 Stainless Steel Tag	
LAR131230		Lip Seal, RBD	
LAR131394		Aluminum Tag	
LAR131413		Lip Seal, 90psi	
LUA031190	5954	Pin for Paddle (1/8" x 3/4")	
LUBK43300		Fiber Gaskets, Pack of 5	
LUBK43303		Food Grade Gaskets, Pack of 5	
LUBK43304		Fiber Gasket, Metric, Pack of 5	
LUBK43307		Food Grade Gasket, Metric, Pack of 5	
LUBK43314		G-Thread Fitting Gasket, Pack of 5	



Notes:
The state of the s



## **VRF® II Series Capacitance Probe**

#### SURPASSING SENSITIVITY FOR THE TOUGHEST APPLICATIONS

The VRF® II Series uses radio frequency to detect the presence or absence of material in a vessel. It compensates for the load of the probe and vessel environment to automatically determine the optimal operating frequency for the greatest sensitivity and stability.



- Universal Input Power provides flexibility in location of the unit
- The VRF II can automatically calibrate itself when the probe senses large decrease in the impedance with EZ-CAL II
- Adjustable Time Delay allows the user to determine time between sensing material and the alarm state. Advanced units can permit delays when it detects the presence and absence of material or a combination.
- Sensitivity Settings can be selected to fit specific applications and material requirements.
- Probes have been designed with Pro-Guard® that has the ability to ignore the effects of coatings that can adhere to the probe
- Move electronics up to 100 ft (30 m) away with the Remote Option
- Standard and Advanced offering enables the user to choose the option that best suits the application.
- Frame designed to enable connection flexibility
  - Imperial or Metric conduit entry option
  - Process Fitting can be made to fit any connection

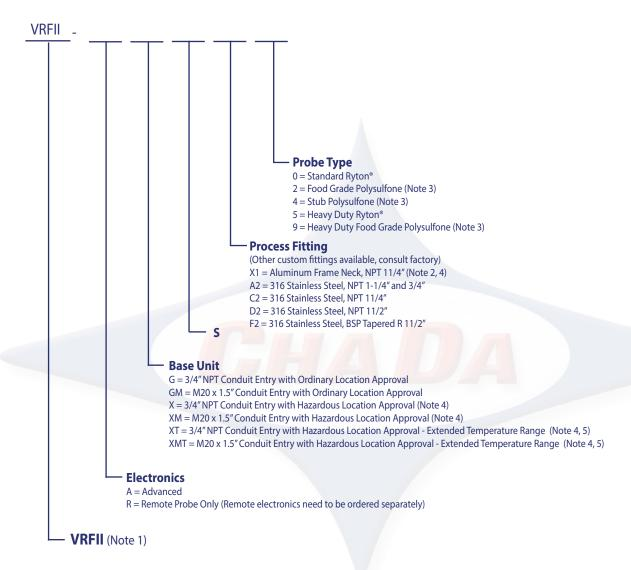
Shown with X1 Process Fitting Imperial Conduit Entry

#### **Standard vs. Advanced Units**

Standard	Advanced	
4 Sensitivity Settings (min 1.5 pF)	7 Sensitivity Settings (min 0.5 pF)	
Time Delay up to 6 seconds	Time Delay up to 150 seconds	
Manual, Push Button for Test and Calibration	Test and Calibration with FOB	
	Universal Power	
Universal Power	Indicator Lights	
	Auxiliary Relay	



### **VRF® II Standard Unit Ordering Configuration**

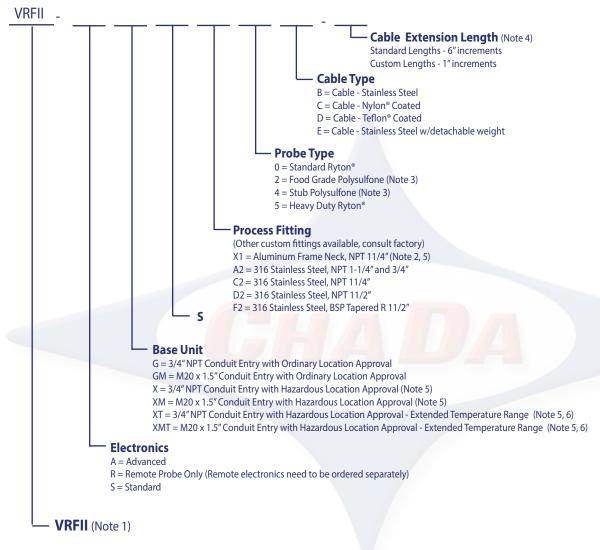


#### Notes:

- 1. Units have powder coated aluminum Housing Finish.
- 2. X1 Process Fitting includes a 3/4" NPT 316 stainless steel bin connector.
- 3. EPDM food grade gasket is standard.
- 4. Process Fitting X1 cannot be used with Hazardous Location Approval.
- 5. Extended ambient temperature range is -40° to 158° F (-40° to 70° C).



## **VRF® II Standard Cable Unit Ordering Configuration**

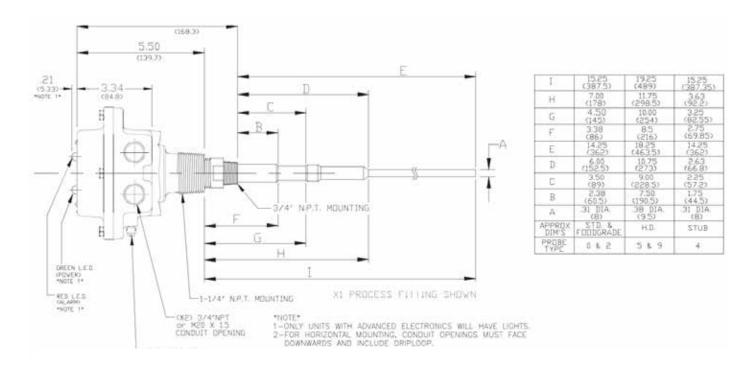


#### Notes:

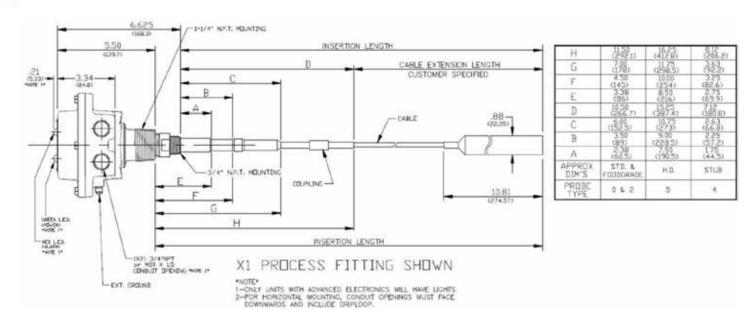
- 1. Units have powder coated aluminum Housing Finish.
- 2. X1 Process Fitting includes a 3/4" NPT 316 stainless steel bin connector.
- 3. EPDM food grade gasket is standard.
- 4. Maximum length is 540" (13.7 m), minimum length is 12" (30.5 cm). Length cannot be zero.
- 5. Process Fitting X1 cannot be used with Hazardous Location Approval.



### **VRF® II Standard Unit Dimensions**



### **VRF® II Standard Cable Unit Dimensions**





## Bin-Dicator® diaphragm-type level controls



#### MODEL'A'

- 10 1/4" diameter
- Explosion proof model avail.
- 7 diaphragm material options



### **AUTO-BIN-DICATOR®**

- 8" diameter
- Cast aluminum housing
- Neoprene or SS diaphragm material
- Medium duty



### **BANTAM BIN-DICATOR®**

- 5 ¾ diameter
- 2 diaphragm material options
- Light duty

### **Description**

The original electromechanical point level switch, Bin-Dicator® diaphragm-type level controls were the first to enjoy general usage in the industry. Bin-Dicator® controls eliminate bin overflow, empty bins, clogged conveyors, choked elevators and resulting damage and waste.

#### **How it Works**

The Bin-Dicator® control is a pressure actuated switch for use with free flowing bulk materials at atmospheric pressures. Actuation of the switch is the result of pressure exerted by the bulk material against the diaphragm assembly. De-actuation or switch release is a result of the bulk material clearing away from the diaphragm Bin-Dicator®

### **Features and Benefits**

Simple and Rugged Construction

• Can be mounted outside the bin for lower installation costs.

### Simple Operating Mechanism

• Makes entire unit readily accessible for inspection, resulting in lower maintenance costs.

### Many Variations Available

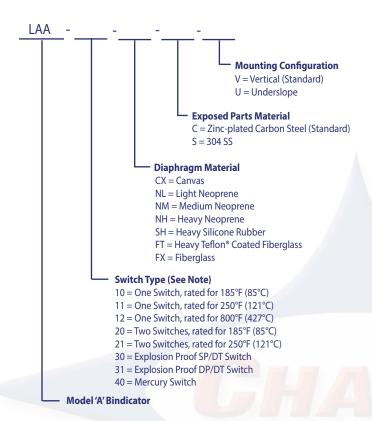
• For use in a wide range of dry materials and conditions of temperature, corrosion and moisture.

### SPDT Switch

• No need to power electronics.



### How to Order Model 'A'



Note: High-temperature switches not available with neoprene diaphrams.

### **How to Order Auto-Bin-Dicator®**

Diaphragm Material	One Switch	Two Switches	
Neoprene (Light)	B-1-N, LAB101800	B-2-N, LAB101936	
Teflon® Neoprene	B-1-LT, LAB101808	B-2-LT, LAB101944	

Note: Specify if all metal parts exposed within the bin need to be stainless steel.

### **How to Order Bantam Bin-Dicator®**

Diaphragm Material	One Switch	Two Switches	
Neoprene (Light)	B-1-N, LAB101800	B-2-N, LAB101936	
Teflon® Neoprene	B-1-LT, LAB101808	B-2-LT, LAB101944	

Note: Specify if all metal parts exposed within the bin need to be stainless steel.



### **Continuous Level Measurement Options**



### Cap-Level®

Cap-Level® II & Cap-Level® IIA are designed for level monitoring and control. The 4-20mA output provides a selectable dampening function to stabilize readings where severe agitation is present. Simple zero and span adjustment make calibration easy.



### **F78MP Series Radar**

The F78MP Series air radar sensor provides non-contact, continuous level measurement for bulk materials in bins, tanks and silos. Accurate and reliable in difficult environments, the F78MP Series is an ideal level meter for powder and bulk solid inventory management. The F78MP Series air radar withstands corrosive environments and takes consistent measurements in steam, dust and other turbulent conditions.



### SONO-1000 Ultrasonic Sensor

The SONO-1000 is a single tank ultrasonic sensor. This unit is a compact ultrasonic transmitter designed to measure the level of free flowing solids such as powders and granules. The SONO-1000 microprocessor is a smart level transmitter that offers a 4-20 mA output, and programmable relay. This is a level measurement technology that is a non-contact ultrasonic principle which is based on sonar or sound echo principles. The SONO-1000 is especially suited for applications where physical contact with the material being measured is undesirable.



### SonoTracker™ Ultrasonic Level System

The SonoTrackerTM Ultrasonic Level System can monitor up to 16 vessels with transducers of various frequencies, and vessels of different heights and shapes and accurately measure the level of many different materials. It allows you to read levels from 1 foot to beyond 100 feet in solids, and additionally the same unit can be used for open channel flow and differential level measurements.



### **Continuous Level Measurement Options**



#### **TDR-2000 Guided Wave Radar**

The TDR-2000 provides continuous, non-mechanical level measurement, utilizing guided wave radar technology. The TDR-2000 is particularly suited for measuring the level of solids, granules, and powders, as well as a wide range of liquids. For many applications, the TDR-2000 is an economical and superior alternative to capacitance, ultrasonic, and plumb bob technologies.



#### Yo-Yo™ Series Level Indicator

The Bindicator® Yo-YoTM is a weight and cable bin level sensor specifically designed for continuous level measurement of dry bulk solids inventory. The Yo-YoTM automates the use of a drop line for increased safety and accuracy. Available as an option, our Yo-YoTM Readout is an LCD display that can monitor up to 99 sensors and is used to program each cable and weight Yo-YoTM, which includes assigning identification and measuring ranges.

### **Communication Devices**

### **ORB™ Remote Inventory Management**

The ORB™ Remote Inventory System transforms inventory and process data into management information that can increase productivity and reduce supply chain costs. By providing a reliable means of gathering and transmitting real-time inventory and process information via your LAN or the Internet, high volumes of data can be securely monitored, retrieved and organized by various users within the plant or remotely.

### InvisiLink™ Wireless Radio

InvisiLink™ is a wireless radio solution for devices that communicate via RS-485 or RS-422. A radio is connected to both the measuring device, like a Yo-Yo or controller, and the receiving device, like an ORB. Then the InvisiLink radio sends data back and forth between the devices. This system eliminates the need for cables and conduit connecting a measuring device to a device collecting data. It is also possible to have a single device receive multiple data streams from 'send' devices.

#### **PRD1000 Multipurpose Display**

The PRD1000 is a multi-purpose, easy to use digital process meter ideal for level, flow rate, temperature, or pressure transmitter applications. It accepts current and voltage signals (e.g. 4-20 mA, 0-10 V). Its has a dual-line 6-digit display, advanced signal input conditioning, function keys, and Modbus RTU serial communications. The basic model includes an isolated 24 VDC transmitter power supply that can be used to power the input transmitter or other devices.



# **Dust Collector Filter Bags**

Besides the common filter bags, we are capable of providing custom filter bags and envelope style bags. Depending on the type of collector and the manufacturer, there are several basic styles of bags available. With a sample, description or drawing, we can produce your special filter bag.

Fiber	Max. Continuous Operating Temp.	Acid Resistance	Alkali Resistance	Flex Abrasion	Support Combustion	Special Properties
Cotton	180°F	Poor	Excellent	Good	Yes	Low cost - can be treated for flame retardency
Polyester	300°F	Good	Fair	Good	Yes	Degradation may occur in hot, humid conditions
Nylon	300°F	Poor	Excellent	Excellent	Yes	Excellent tensile strength and flex life
Polypropylene	200°F	Excellent	Excellent	Excellent	Yes	Excellent cake release
Nomex <sup>™</sup> /Conex <sup>™</sup>	400°F	Fair	Excellent	Good	No	High temperature
Teflon™	450°F	Excellent	Excellent	Fair	No	Excellent chemical resistance





Open Top w/Cord



Flat Top



Disc Top

Looped Top

Flat Top w/

Grommets

Top w/Spreader Ring & Grommets

## Common bag bottom designs:



**Tapered Top** 

& Grommet

Corded **Bottom** 



Sewn In Tie Sewn in Cord Steel Band

Raw Edge **Bottom** 



Sewn in Spring

Overcast Edge Bottom




Hemmed **Bottom** 



# **Filter Bag Cages**

We provide a wide range of cage configurations to best fulfill your needs. Cage constructions consist of 10, 12 or 20 vertical wires. The horizontal ring spacing on the cage can be 4", 6" or 8". If plenum height restrictions are a problem, two piece cages are available.



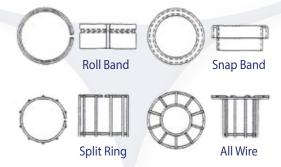
Top load cages: Are available with a T-flange, ring top or several styles of rolled flange tops. Cage diameters range from 4" to 6 1/8". Wire thickness ranges are; 9 gauge, 10 gauge and 11 gauge.

Bottom load cages: Are constructed with a split collar or split ring top. Cage diameters range from 4" to 6 1/8". Wire thickness ranges are 9 gauge, 10 gauge and 11 gauge.

For more efficient cleaning, venturis are available for all diameter cages. Venturis come in 3" to 6" lengths and are made in a variety of materials; aluminum, carbon steel, galvanized and stainless steel.

Materials	Finishes	Packaging	
Carbon Steel Galvanized Steel 304 Stainless Steel 316 Stainless Steel	Epoxy: 250° - 350°F service temperature	Cages are packed in custom designed cartons	





### **Bottom Construction:**

